ΙΝΤΕΨΑ

AQUALOOP Greywater Recycling System AL-GW3600 I/day

✓ NSF 350 certified series



INTEWA GmbH

Auf der Hüls 182 52068 Aachen Germany +49 (0) 241 96605 0 <u>info@intewa.de</u> <u>www.intewa.com</u>

Version: 11.9.23

Content

3
4
6
8
9
0
0
0
0
1
2
13

INTEWA AQUALOOP Greywater Recycling System - AL-GW3600 I/d

Your requirements - Our solutions

AQUALOOP greywater recycling systems as **packaged solutions** offer the following advantages:



Pre-assembled greywater recycling system



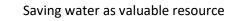
Low space requirement



Experience: AQUALOOP systems are installed and work successfully in over 20 countries worldwide.



Installation can be supported by online assistance of INTEWA experts



More independence from the drinking water supplier



Pays for itself within a few years

INTEWA is **the only company worldwide with NSF 350:2014 Class C certification** for their series of commercial grey water recycling systems, guaranteeing excellent treated water quality and safety.

AQUALOOP is certified according to British Standard BS 8525-2:2011 for the most critical application. BS certified systems must be additionally equipped with a UV unit.





8525-2:2011

Functional description



Figure 1: Overview: Packaged system AQUALOOP Greywater Recycling System 3600 I/day Note: metal rack, drainage pipes, aerator hoses on site

- 1. PURAIN filter
- 2. Bioreactor
- 3. AQUALOOP membrane station (incl. filtration & backwash pump)
- 4. Clear water tank
- 5. AQUALOOP control system
- 6. Pipe diffuser
- 7. Blower for pipe diffuser
- 8. Blower for membrane station
- 9. Sludge pump

Prefiltration and bioreactor

In the AQUALOOP complete greywater systems, we use prefabricated, stable, opaque and reinforced internal tanks.

The greywater from showers, bathtubs and hand washbasins is pre-filtered through a highly efficient PURAIN filter (1) before entering the bioreactor (2). The dirt collected in the PURAIN filter is regularly flushed back into the sewer using a backwash nozzle.

In the core of the plant, the bioreactor, continuous biodegradation takes place. This is achieved by means of a pipe diffuser (6) located at the bottom of the plant and growth bodies in the water. This fine-beaded diffuser, which is supplied with oxygen by a blower (7), creates an aerated fluidized bed, which is a prerequisite for the growth of bacteria within the greywater. Settlement occurs here on the many hundreds of AQUALOOP packed beds, which are special suspended bodies with a large surface area. A sludge pump (9), which is also located at the bottom, periodically removes any sediment that is formed.

Membrane station and control

The bioreactor also contains the AQUALOOP membrane stations (3), which filter the greywater into the clear water storage tank (4). Due to the small membrane pore size of 0.02 μ m, particles, bacteria and viruses are retained by ultrafiltration.

The membranes are periodically cleaned by backwashing and by coarse air bubbles. The 3600 I/d system are controlled here with the aid of an AQUALOOP controller (5).

The membrane station is pre-installed with a hose connection for installation of a blower (8). The air provided cleans the ultrafiltration membrane fibres and also delivers oxygen for biological treatment in the membrane tank.

Further process

Depending on requirements, the clear water tank (4) can also be equipped with a separate heat exchanger. Via this, the excess heat energy can be extracted from the clear water tank by means of a heat pump and reused for hot water preparation.

The clean service water is pumped to the consumers by our various pressure boosting systems, such as the RAINMASTER systems, depending on the calculated and required flow rate and pressure. The service water can be used for consumers such as toilets, washing machines or irrigation. In order to achieve the greatest possible safety, the already ultra-filtrated service water passes through a UV treatment as the last stage. The dimensioning of the UV disinfection system is done according to the dimensioning of the pressure boosting system.

Main Components for Greywater Recycling



1. PURAIN filter

The PURAIN high-efficiency, self-cleaning filter with integrated skimmer overflow is installed inside of the bioreactor tank. It is equipped with a backflush nozzle for an automatic cleaning.



2./4. Bioreactor and clear water tank

The INT tanks are used as well for bioreactor and clear water tank. They are pre-installed as much as possible. Different tank sizes results in the best suitable tank configuration for each greywater system.



3. AQUALOOP membrane station

This station comprises a platform for mounting the membranes. A filtration pump, backwash pump, backwash tank and blower connection are all integrated. The specialized hollow membrane fibres with a pore size of 0.02 μ m reliably prevent passage of bacteria and viruses. Each membrane cartridge has a filtration area of 6 m². The innovative construction and design allow for long-lasting operation up to 10 years with only minimal maintenance effort.

Main benefits of AQUALOOP membranes to other Membrane Filtration Systems

- ✓ AQUALOOP membrane fibers protected in cartridges
- ✓ Cartridges allow higher fluxes and protect the fibers from frequent clogging through with air scouring.
- ✓ AQUALOOP fibers and cartridges allow more equal distribution of applied pressures and flows because they are within a small range of hydrostatic pressure difference (only about 40 mbar compared to up to 200 mbar pressure difference in other systems).
- ✓ The handling of AQUALOOP cartridges is user friendly and can be lifted much easier than conventional plate or hollow fiber systems.
- ✓ AQUALOOP CIP allows cleaning chemicals to work directly on the membrane without any dilution or chemical contamination of the surrounding bioreactor media.







5. AQUALOOP control system

This fully automatically controls the AQUALOOP water treatment plant. The operating status can be easily read from an illuminated LCD display. The controller has several advantages.

6. AQUALOOP pipe diffuser

A diffuser is installed to ensure the most efficient biodegradation possible.

7. AQUALOOP blower for pipe diffuser

Blower for the AQUALOOP diffuser used

8. AQUALOOP blower for membrane station

With AQUALOOP technology, air is supplied through the blower which performs several functions at the same time:

- Cleaning of the membrane fibers by creating turbulence through the fibers
- Cleaning the fluidized-bed growth bodies
- Introduction of oxygen



9. Sludge pump (only available in Europe)

This pump serves to automatically remove sludge from the bioreactor.



AQUALOOP growth bodies

Special floats with a large surface area, on which the bacteria settle and enable biological cleaning.

Water quality and safety

INTEWA greywater systems deliver crystal-clear water through ultrafiltration.

The INTEWA test system was able to meet all requirements and was thus the first and so far only system to be certified according to "Class C". In contrast to Class R (turbidity 5 NTU, E.coli 14 MPN/100 ml as average values), Class C, for example, may reach a maximum of 2 NTU and 2.2 MPN/100 ml E.coli on average. Class C systems are intended in particular for commercial greywater systems. Overall, the entire INTEWA system series AL-GW300 to AL-GW5400 could be certified according to NSF/ANSI 350-2014.

For larger systems, INTEWA is authorized to issue an NSF declaration of conformity, which entitles the holder to carry the NSF certificate. For this purpose, INTEWA will perform a system-specific verification of compliance with the specifications of the INTEWA NSF report. See the confirmation of the official NSF listing.

	Influent range source water ⁴	Requirement effluent NSF/ANSI 350-2014 Class C		AQUALOOP effluent Test results NSF approval Class C		
		Test Average	Single Sample Maximum	Result Average	Single Sample Maximum	
BOD₅ [mg/l]	130 - 180					
CBOD₅ [mg/l]		10	25	5	17	
TSS [mg/l]	80-100	10	30	2	7,8	
turbidity [NTU]	50-100	2	5	0,57	3,89	
E. coli ²	10 ² -10 ⁴ cfu/100ml	2,2 MPN/100ml	200 MPN/100ml	1,0 MPN/100ml	13,0 MPN/100ml	
рН	6.5 - 8,0	6,0-9,0	NA ¹	7,38	NA ¹	
color		MR ³	NA	MR ³	NA	
odor		Non offensive	NA	Non offensive	NA	
oily film and foam		Non- detectable	Non- detectable	Non- detectable	Non- detectable	

1 NA: not applicable

2 calculated as geometric mean.

3 MR: measured and reported only.

4 System for treating bathing and laundry source waters (combined)

Dimensions and planning data

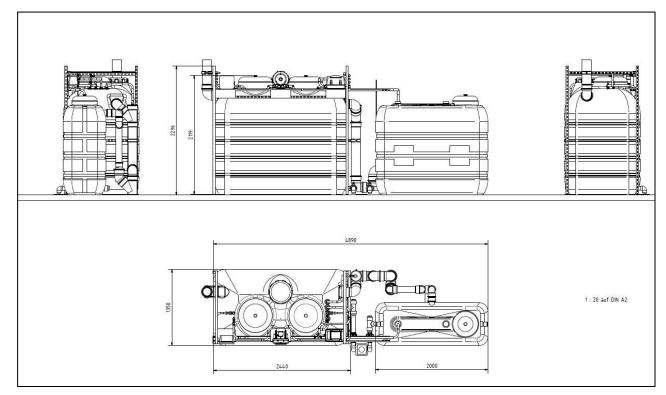


Figure 2: Dimensions and connections AQUALOOP AL-GW3600 I/d

Technical Data:

Treatment capacity:	3600 I/Tag
Length:	4890 mm
Width:	1350 mm
Inlet connection:	DN150 (Ø160mm)
Emergency overflow:	DN150 (Ø160mm)
Floor space required:	6.6 m ²
Ceiling height required:	3100 mm
Net weigth, without water	690 kg
Weight max. (filled with water):	8690 kg
Drainage connection	DN150 and floor drain
Voltage:	230 VAC/ 50 Hz
Power requirement:	1.7 kW
Power consumption, max:	2.0 kWh/m³
Internet connection:	RJ45

Scope of delivery:

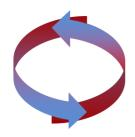
1 x storage tank 5000L (230 x 135 x 210cm)	6.77 m³ / 260 kg
1 x storage tank 3000L (230 x 135 x 210cm)	4.15 m³ / 230 kg
2 x pallets (120 x 80 x 150)	2.88 m³ / 200 kg
Total:	13.80 m³ / 690 kg

System and Running costs

Upon request

Additional system benefits

Heat recycling with treated greywater



In modern, well-insulated buildings, more energy leaves the building with the warm wastewater than is needed for heating. Most of this energy is contained in the greywater, which runs into the bioreactor at about 33°. If a greywater recycling system is installed in a building anyway, it is therefore particularly obvious to extract this energy from the treated greywater shortly after the point of origin and to return it to the water heating system. If the energy is extracted from the bioreactor, it can be lowered to a maximum of 15° to ensure biodegradation. This would correspond to a heat capacity of over 17

kWh/m³ of water. If the energy is withdrawn from the clear water storage tank, the temperature can theoretically be lowered further. The technology used depends on the hot water and heating water supply planned for the building anyway and should be planned by a suitable engineering firm. If the cold drinking water has to be heated correspondingly less with electrical energy through the use of a heat exchanger, the savings are financially enormous with today's electricity costs. If, as in modern buildings, heat pumps with source management are used, the additional source "warm greywater" can significantly improve the coefficient of performance and thus reduce the electricity requirement. Here, too, good economic efficiency can often be achieved.

Lead time

INTEWA GmbH specifies a **lead time of minimum 3 months** from deposit being paid to system component delivery to site.

Shipping details or pickup agreements have to be defined separately.

Downloads and references

System Overview

Greywater for commercial use	https://www.intewa.com/en/water- treatment/commercial/greywater-recycling/
Pre-assembled systems	https://www.intewa.com/en/water- treatment/commercial/greywater-recycling/pre-assembled-systems/

More details

AQUALOOP	https://www.intewa.com/en/products/aqualoop/membranes/
Greywater recycling	https://building.intewa.net/en/360-exhibition/greywater-recycling-
complete system	complete-system

References



Campsite in Austria

https://www.intewa.com/en/references/campsite-gerhardhof-relieson-sustainable-use-of-grey-water/



Headquarter of the DGS Natural Resources, Sacramento

https://www.intewa.com/en/references/large-scale-greywatersystem-in-sacramento/



Gastronomic marketplace in the USA

https://www.intewa.com/en/references/eataly-in-los-angeles-stagesgrey-water/

Additional INTEWA components for greywater recycling systems

The clean service water is pumped to the consumers by our various pressure boosting systems. INTEWA can offer these systems depending on the calculated and required flow rate and pressure. All technical data of the below mentioned products can be seen in our store

https://www.intewa-store.com/start.aspx

INTEWA sales team helps to find the best suitable solution.



MULTI Submersible pumps type

https://www.intewa.com/en/intewa-products/pumps/ -additional mains water top up included



RAINMASTER

The RAINMASTER with different power levels and integrated mains water top up draws the treated water from the clear water tank to the consumers.

https://www.intewa.com/en/products/rainmaster/



PROFI pumping and water control units

Double-pump system for high operational safety with self-priming multistage horizontal centrifugal pump with frequency converters (optional) and alternating start-up



UV Unit

The UV units are installed behind the pressurizing system to the reuse consumers (toilets, washing machine, irrigation, cleaning, and so on). The UV units deliver an additional second safety in case of a bacteria growth in the clear water storage tank with the disinfected membrane filtered water.

According to NSF, UV unit is a mandatory part of the greywater system.

NSF Certification confirmation for AQUALOOP

The INTEWA system is the first and only system in the world to be certified to the high NSF Standard Class C (commercial type) standard for commercial installations and also to the British Standard for spray irrigation.



OFFICIAL LISTING

NSF certifies that the products appearing on this Listing conform to the requirements of NSF/ANSI 350 - Onsite Residential and Commercial Water Reuse Treatment Systems

This is the Official Listing recorded on February 11, 2019.

INTEWA Ingenieur-Gesellschaft für Energie- und Wassertechnik GmbH Auf der Hüls 182 Aachen 52068 Germany 49 241 966 050

Facility: Aachen, Germany

Rated Capacity							
Model Number		Gallons/Day	Classi	fication	Туре		
AQUALOOP System	GW300	79	Class (2	Laundry	&	Bathing
AQUALOOP System	GW600	158	Class (2	Laundry	&	Bathing
AQUALOOP System	GW900	238	Class (2	Laundry	&	Bathing
AQUALOOP System	GW1200	317	Class (2	Laundry	&	Bathing
AQUALOOP System	GW1500	396	Class (2	Laundry	&	Bathing
AQUALOOP System	GW1800	476	Class (2	Laundry	&	Bathing
AQUALOOP System	GW3600	951	Class (2	Laundry	&	Bathing
AQUALOOP System	GW5400 ^[1]	1427	Class (2	Laundry	&	Bathing

 Larger systems available in accordance with treatment volume and duration specified in the INTEWA NSF Final Report and Certification.

Note: Additions shall not be made to this document without prior evaluation and acceptance by NSF. 1 of 1 $\,$

C0241944

789 N. Dixboro Road, Ann Arbor, Michigan 48105-9723 USA 1-800-NSF-MARK / 734-769-8010 www.nsf.org